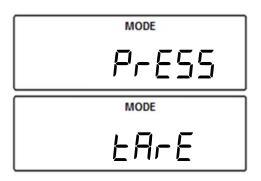


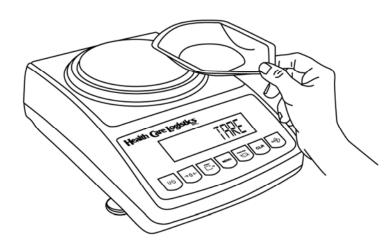
## Compounding

1. To enter Compounding Mode, press the Function key. Select "[Dirii]" by pressing the T key.



2. "PrE55 EArE" will appear on the scale's display, indicating to tare a container.

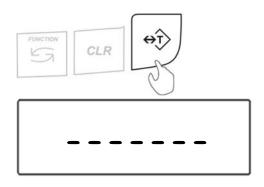




3. Place an empty container on the pan. The container's weight will be displayed.



4. Wait for the weight to stabilize and press the T tare.







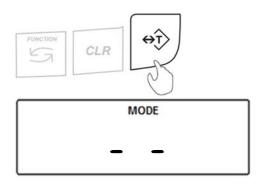
5. After the container is tared, "In I I" will appear on the display, indicating the scale is ready for the first ingredient.

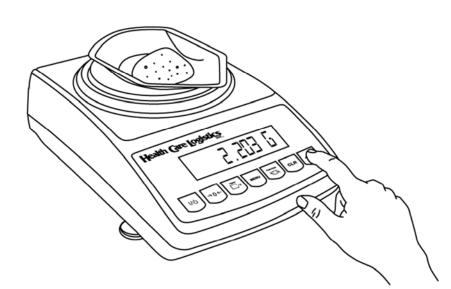


6. Add the ingredient until the desired weight is displayed and the stability indicator appears on the display.

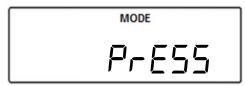


7. Once a desired weight is displayed press the T key to store the ingredient in the scale's memory.





8. Once the weight is stored, the scale will display "PrE55 EArE" indicating to tare a container for the second ingredient. Repeat steps 3 to 7 to add more ingredients to the recipe.





9. To obtain the total press the CLR key. To continue adding more ingredients press the T key. To reset the compounding function and start a new recipe press the CLR key.

