



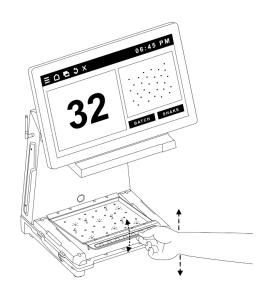


Following these good habits and tips will increase counting speed, improve accuracy, and provide a better overall experience with the pill counter.



Distribute pills evenly

After dispensing pills onto the tray, always tap the tray to ensure the pills spread out from each other.










Don't overload the tray

Avoid exceeding a quantity of 100 pills in a single count. Use the batching feature for large quantities.










Never stack pills
Glance at the surface of the tray
and ensure that the pills are not stacked on top of one another.





Visually confirm Glance at the image of the pills

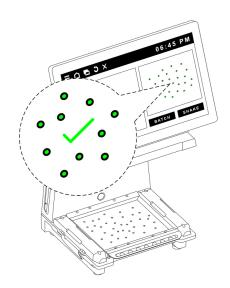
and make sure each pill is marked green.

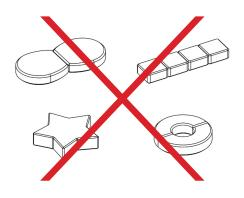




Watch for marked pills Be sure that none of the pills on the

image display are marked red. Pills marked in red are too close to the edge of the tray.







Avoid irregular shapes

Do not count pills with a thru-hole and avoid counting pills with obscure shapes. Always check to make sure a single pill is not marked with multiple green markers.